Umbralisib monotherapy demonstrates efficacy and safety in patients with relapsed/ refractory marginal zone lymphoma: a multicenter, open-label, registration directed phase 2 study

Nathan H. Fowler¹, Felipe Samaniego¹, Wojciech Jurczak², Ewa Lech-Maranda³, Nilanjan Ghosh⁴, Bertrand Anz⁵, Piers Patten⁶, James A. Reeves⁷, Lori A. Leslie⁸, Piotr Smolewski⁹, Julio C. Chavez¹⁰, Paolo Ghia¹¹, Corrado Tarella¹², John M. Burke¹³, Jeff Sharman¹⁴, Kathryn Kolibaba¹⁵, Owen A. O'Connor¹⁶, Chan Y. Cheah¹⁷, Hari P. Miskin¹⁸, Peter Sportelli¹⁸, Michael S. Weiss¹⁸, Pier Luigi Zinzani¹⁹

¹MD Anderson Cancer Center, Houston, TX; ²Jagiellonian University, Kraków, Poland; ³Institute of Hematology and Transfusion Medicine, Warsaw, Poland; ⁴Levine Cancer Institute, Charlotte, NC; ⁵Sarah Cannon Research Institute/Tennessee Oncology, Chattanooga, TN; ⁶King's College Hospital NHS Foundation Trust, London, United Kingdom; ⁷Sarah Cannon Research Institute/Florida Cancer Specialists, Fort Myers, FL; ⁸John Theurer Cancer Center, Hackensack University Medical Center, Hackensack, NJ; ⁹Copernicus Memorial Hospital, Lodz, Poland; ¹⁰H. Lee Moffitt Cancer Center and Research Institute, Tampa, FL; ¹¹Università Vita-Salute San Raffaele and IRCCS Istituto Scientifico San Raffaele, Milan, Italy; ¹²European Institute of Oncology, Milan, Italy; ¹³Rocky Mountain Cancer Centers, US Oncology Research, Aurora, CO; ¹⁴Willamette Valley Cancer Institute, US Oncology Research, Eugene, OR; ¹⁵Compass Oncology, US Oncology Research, Vancouver, WA; ¹⁶Center for Lymphoid Malignancies, Columbia University Medical Center, New York, NY; ¹⁷Sir Charles Gairdner Hospital, Perth, Australia; ¹⁸TG Therapeutics, Inc., New York, NY; ¹⁹Institute of Hematology "Seràgnoli" University of Bologna, Bologna, Italy

Disclosures

- Scientific advisory boards:
 - TG Therapeutics, Inc.
 - Bayer
 - Gilead Sciences
 - Verastem Oncology
 - Celgene

- Research funding
 - TG Therapeutics, Inc.

Background / Rationale

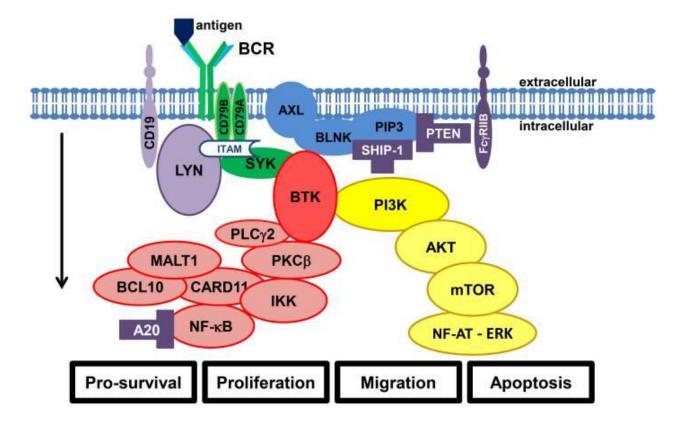
- Marginal Zone Lymphoma (MZL) is an indolent B-cell lymphoma accounting for ~10% of NHL
- Although responses are high to frontline therapy, most patients still relapsed following induction.
- Therapeutic options are limited for MZL pts who have progressed following anti-CD20-based therapy, and those who are poor candidates for chemo-based regimens
- Targeting components of the B-cell receptor pathway is effective in the treatment of MZL¹, however novel therapies are needed

¹Noy et al., *Blood* 2017, 129(16), 2224-2232

PI3K Signaling in Marginal Zone Lymphoma

- B cell receptor (BCR) signaling is critical to the development and maturation of normal B cells and has been implicated in lymphomagenesis
- PI3K is a downstream intermediary in the BCR pathway that is essential for BCR-dependent B cell survival
- Recent evidence has shown that the PI3K-mTOR pathway is sufficient for driving the pathogenesis of marginal zone lymphomas²

The B cell Receptor (BCR) and its Downstream Pathways¹



¹Niemann et al., Semin Cancer Biol. 2014. ²Sindel et al., Blood. 2018

Umbralisib (TGR-1202)

- Next generation PI3Kδ inhibitor, with a unique structure and improved tolerability¹
 - Improved selectivity to PI3Kδ isoform
 - Inhibition of CK1E
 - Potential regulator of Treg count and function
 - Ongoing long-term safety analysis demonstrate low rates of immune-mediated toxicity²
- Oral once daily administration
- Phase 2/3 dose: 800 mg QD

d	NNNNNNNNNNNNNNNNNNNNNNNNNNNNNNNNNNNNNN		
Isoform		$K_d(nM)$	
PI3Kα	>10 000	600	40
РΙЗКβ	>10 000	19	0.89
ΡΙ3Κγ	1400	9.1	0.21
ΡΙ3Κδ	6.2	1.2	0.047
CK1ε	180	>30 000	>30 000

Idelalisib

¹Burris et al., Lancet Oncology 2018; ²Davids et al., EHA 2018

Duvelisib

Fowler et al., AACR 2019

Umbralisib

UNITY-NHL Study Design

- Study UTX-TGR-205 (UNITY-NHL) is an ongoing Phase 2b, multicenter, multi-cohort trial evaluating umbralisib as monotherapy and in multiple combinations in previously treated NHL (NCT02742090)
- The MZL cohort enrolled patients to receive single agent umbralisib 800 mg oral QD until disease progression or unacceptable toxicity

Key Inclusion Criteria:

- Marginal Zone Lymphoma (splenic, nodal, or extranodal) requiring treatment
- Relapsed or refractory following treatment with one or more lines of therapy including at least one CD20-directed regimen (either as monotherapy or as chemoimmunotherapy)
- ECOG PS ≤2

Primary Endpoint:

 ORR by independent review committee (IRC) by 2007 IWG criteria

Secondary Endpoints:

- Duration of Response (DOR)
- Progression-free Survival (PFS)
- Time to Response (TTR)
- Safety

Demographics

	All Treated Patients (Safety Population)	Interim Efficacy Population*
N	69	42
MZL Subtype, n (%)		
Extranodal	38 (55%)	23 (55%)
Nodal	20 (29%)	12 (29%)
Splenic	11 (16%)	7 (17%)
Median Age, median (range)	67 (34 – 81)	67 (34 – 81)
Female, n (%)	36 (52%)	25 (60%)
Male, n (%)	33 (48%)	17 (40%)
ECOG 0/1/2, n	39/30/0	23/19/0
Prior Therapies, median (range)	2 (1 – 6)	2 (1 – 6)
rituximab monotherapy only	16 (23%)	7 (17%)
rituximab-based chemoimmunotherapy	50 (72%)	32 (76%)
radiation	5 (7%)	3 (7%)
stem cell transplant	1 (1%)	1 (2%)
lenalidomide	3 (4%)	2 (5%)
ibrutinib	2 (3%)	2 (5%)
Refractory to most recent therapy, n (%)	18 (26%)	8 (19%)
Refractory to prior anti-CD20, n (%)	15 (22%)	6 (14%)
Lactate dehydrogenase (LDH), ≥350 unit/L, n (%)	17 (25%)	12 (29%)

^{*}Interim analysis for efficacy performed on all patients enrolled 9+ months prior to the data cutoff date

Enrollment is complete

- 72 patients enrolled between July 2017 and August 2018
 - 69 patient received therapy
 - 42 patients with 9+ months follow up

Adverse Events Regardless of Causality, All Treated Patients (N=69)

- Umbralisib was well tolerated
- No events of colitis reported (colonoscopies not mandated)
- AE's leading to dose reduction occurred in 6 subjects (9%)
- 10 subjects (14%) discontinued umbralisib due to an AE considered at least possibly related to treatment
- The median duration of exposure to umbralisib was 6.9 months as of data cutoff date
- No deaths occurred on study
- Grade 3 infections were limited, occurring in 3 patients (bronchitis, pneumonia, and influenza)

	Grade 1	Grade 2	Grade 3	Grade 4
Diarrhea	33%	19%	10%	-
Nausea	17%	14%	-	-
Fatigue	19%	9%	3%	-
AST increased	17%	3%	9%	-
ALT increased	6%	9%	9%	1%
Headache	16%	6%	3%	-
Cough	17%	4%	-	-
Decreased appetite	14%	7%	1%	-
Vomiting	12%	9%	-	-
Rash	12%	3%	3%	
Dysgeusia	14%	3%	-	-
Edema peripheral	12%	4%	-	-
Dizziness	7%	7%	-	-
Neutropenia	1%	-	7%	6%
Insomnia	9%	4%	-	-
Upper respiratory tract infection	1%	12%	-	-
Back pain	6%	3%	3%	-
Hyperuricemia	10%	-	-	-
Pyrexia	6%	4%	-	-

Adverse Events of Interest & Long Term Tolerability

Demographics Patients on Study >6 Cycles

Evaluable for Safety	41
Age, median (range)	66 (34 - 80)
Prior Therapies, median (range)	2 (1 – 6)
Duration on Therapy, median (range)	10.1 mo (5.6 – 15.7)

Adverse Events of Interest Occurring After 6 Cycles on Umbralisib

	All Grades		Grade 3/4	
	N	%	N	%
Diarrhea	10	24%	2	5%
ALT increased	1	2%	-	-
AST increased	-	-	-	-
Pneumonitis	1	2%	1	2%
Pneumonia	-	-	-	-

- ALT/AST elevations appeared time related, with all but one event occurring within first 6 cycles of therapy
- Grade 3/4 diarrhea did not appear time related, occurring both before and after 6 cycles of therapy
 - Both patients with Grade 3 diarrhea after Cycle 6 resolved and remain on study (10.9+ and 11.2+ months, each)

No patients discontinued umbralisib after 6 months due to a treatment related AE

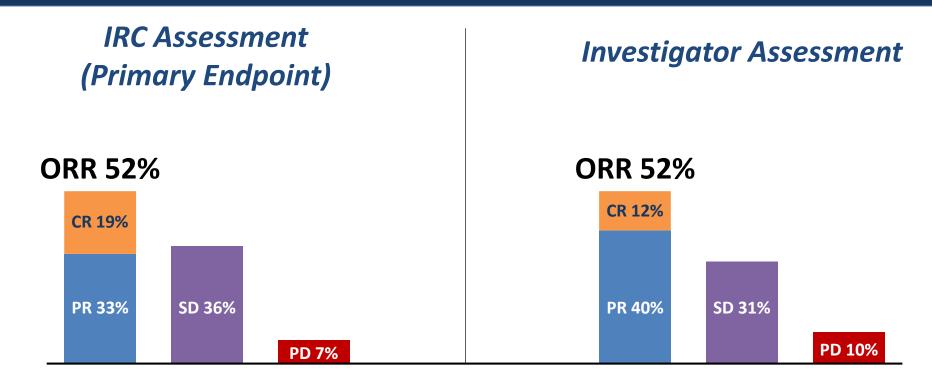
Disposition of Interim Efficacy Population (N=42)

■ Median duration of umbralisib exposure was 10.1 months (range, 0.7 – 15.7)

■ At a median follow-up of 12.5 months (range 8.3 – 18.5), 55% of patients continue study treatment

- Primary reasons for discontinuing umbralisib during study were
 - Disease progression (n=10, 24%)
 - Umbralisib related adverse event (n=5, 12%)
 - Not related adverse event (n=2, 5%)
 - Withdrawal of consent (n=1, 2%)
 - Investigator decision (n=1, 2%)

Best Overall Response of Interim Efficacy Population (N=42)

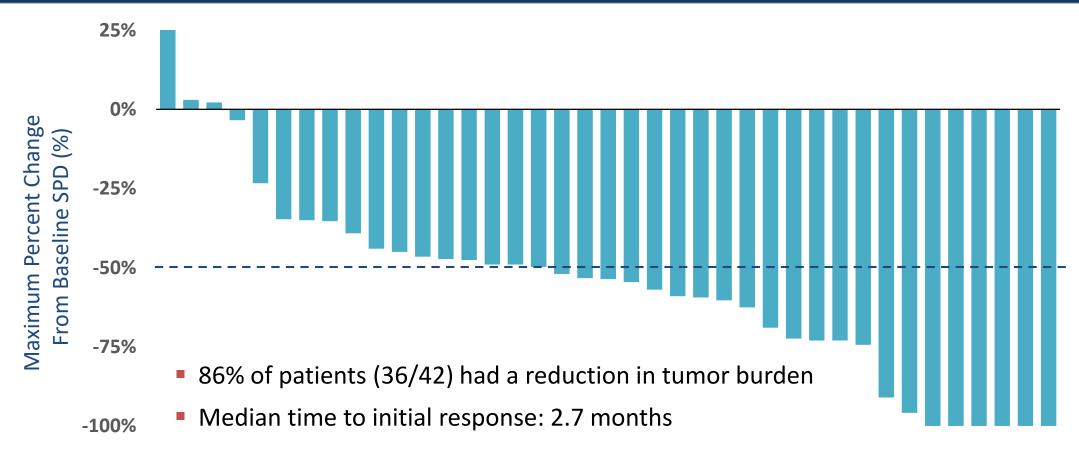


- Clinical benefit rate (PR+CR+SD) was 88% by IRC assessment
- All patients in CR by IRC remain on study (range 10.1+ 15.7+ months)
- ORR by IRC was 57%, 42%, and 43% for the 3 MZL subtypes (extranodal, nodal, splenic), respectively
- ORR by IRC was 53% amongst patients with prior chemo-immunotherapy (n=32), and 38% amongst patients refractory to their last line of therapy (n=8)

IRC = Independent Review Committee; CR = complete response; PR = partial response; SD = stable disease; PD = progressive disease;

2 patients by IRC, and 3 patients by Investigator Assessment were Not Evaluable, and are considered non-responders

Best Percent Change in Target Lesions from Baseline for Interim Efficacy Population



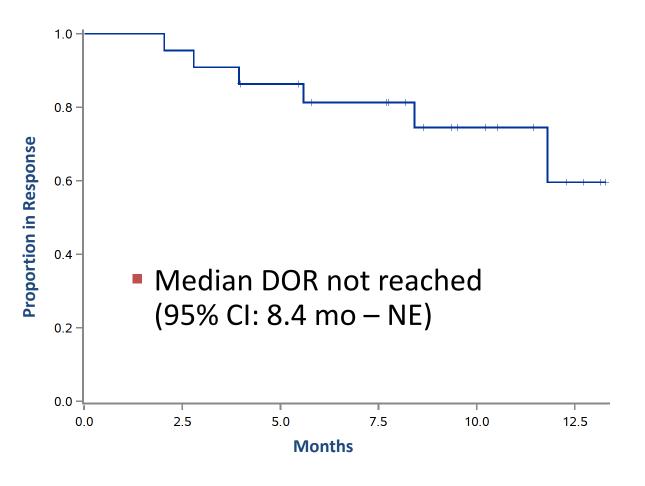
^{*}Data based on investigator assessment for 39 subjects; 3 subjects who discontinued treatment prior to first response assessment were not evaluable and classified as non-responders for ORR.

Investigator-assessed data were used given that IRC assessment included 2 separate sets of SPD data due to readings by 2 radiologists

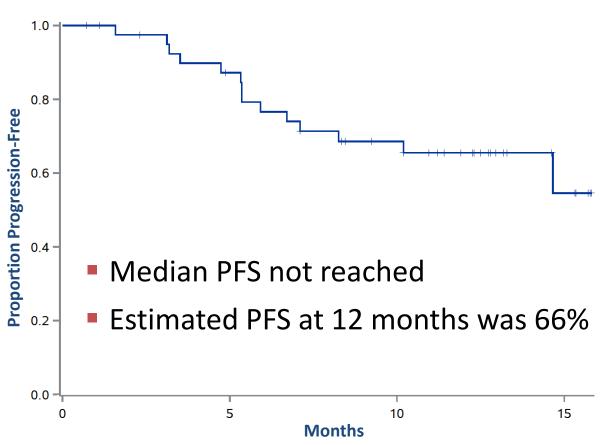
SPD: Sum of the Products of Diameters

DOR & PFS by Investigator Assessment for Interim Efficacy Population

Duration of Response (N=22)



Progression-Free Survival (N=42)



Conclusions

- The oral inhibitor of PI3K δ , umbralisib, is highly active as a single agent with tolerable side effects in relapsed or refractory marginal zone lymphoma.
- Single agent dosing was active across subtypes, as well as in patients with extensive prior therapy.
- Durable responses were observed, and toxicity did not appear to worsen with prolonged exposure.
- Patients continue to be followed for mature overall response, duration, and toxicity analysis.
- Phase III studies are planned in marginal zone lymphoma and other indolent NHL subtypes.

Acknowledgements

Thank you to the patients and their families for their participation

Thank you to the investigators, nurses, and study coordinators

This study was sponsored by TG Therapeutics, Inc.